

### AA3528EC

3.5 x 2.8 mm Surface Mount LED Lamp



### DESCRIPTION

• The High Efficiency Red source color devices are made with Gallium Arsenide Phosphide on Gallium Phosphide Orange Light Emitting Diode

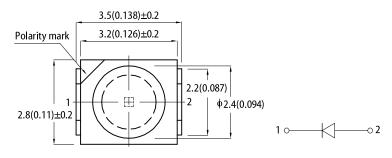
#### **FEATURES**

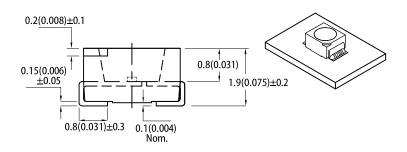
- Single color
- · Suitable for all SMD assembly and solder process
- · Available on tape and reel
- Ideal for backlighting
- Package: 2000 pcs / reel
- Moisture sensitivity level: 3
- RoHS compliant

#### **APPLICATIONS**

- Backlight
- · Status indicator
- · Home and smart appliances
- · Wearable and portable devices
- · Healthcare applications

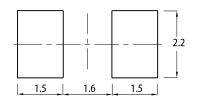
#### PACKAGE DIMENSIONS





#### **RECOMMENDED SOLDERING PATTERN**

(units : mm; tolerance :  $\pm 0.1$ )



Notes

1. All dimensions are in millimeters (inches).

Tolerance is ±0.25(0.01") unless otherwise noted.
 The specifications, characteristics and technical data described in the datasheet are subject to

change without prior notice. 4. The device has a single mounting surface. The device must be mounted according to the specifications.

#### **SELECTION GUIDE**

| Part Number | Emitting Color<br>(Material)                            | Lens Type   | lv (mcd) @ 20mA <sup>[2]</sup> |      | Viewing Angle <sup>[1]</sup> |  |
|-------------|---|-------------|--------------------------------|------|------------------------------|--|
| Fart Number |   |             | Min.                           | Тур. | 201/2                        |  |
| AA3528EC    | <ul> <li>High Efficiency Red<br/>(GaAsP/GaP)</li> </ul> | Water Clear | 12                             | 25   | 120°                         |  |
|             |   |             | *8                             | *12  | 120                          |  |

Portes:
 01/2 is the angle from optical centerline where the luminous intensity is 1/2 of the optical peak value.
 Luminous intensity / luminous flux: +/-15%.
 \* Luminous intensity value is traceable to CIE127-2007 standards.

# **Kingbright**

#### ELECTRICAL / OPTICAL CHARACTERISTICS at T<sub>A</sub>=25°C

| Parameter  | Symbol                         | Emitting Color      | Value |      | Unit |
|--|--------------------------------|---------------------|-------|------|------|
| Parameter  | Symbol                         | Emitting Color      | Тур.  | Max. | Unit |
| Wavelength at Peak Emission $I_F$ = 20mA                       | $\lambda_{peak}$               | High Efficiency Red | 627   | -    | nm   |
| Dominant Wavelength $I_F$ = 20mA                               | $\lambda_{dom}$ <sup>[1]</sup> | High Efficiency Red | 617   | -    | nm   |
| Spectral Bandwidth at 50% $\Phi$ REL MAX I <sub>F</sub> = 20mA | Δλ                             | High Efficiency Red | 45    | -    | nm   |
| Capacitance  | С                              | High Efficiency Red | 15    | -    | pF   |
| Forward Voltage $I_F = 20 \text{mA}$                           | V <sub>F</sub> <sup>[2]</sup>  | High Efficiency Red | 2     | 2.5  | V    |
| Reverse Current ( $V_R = 5V$ )                                 | I <sub>R</sub>                 | High Efficiency Red | -     | 10   | uA   |

Notes:

The dominant wavelength (λd) above is the setup value of the sorting machine. (Tolerance λd : ±1nm.)
 Forward voltage: ±0.1V.
 Wavelength value is traceable to CIE127-2007 standards.
 Excess driving current and / or operating temperature higher than recommended conditions may result in severe light degradation or premature failure.

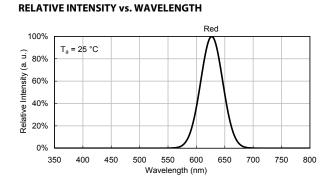
### ABSOLUTE MAXIMUM RATINGS at T<sub>A</sub>=25°C

| Parameter                               | Symbol                         | Value      | Unit |
|---|--------------------------------|------------|------|
| Power Dissipation                       | P <sub>D</sub>                 | 75         | mW   |
| Reverse Voltage                         | V <sub>R</sub>                 | 5          | V    |
| Junction Temperature                    | Tj                             | 125        | °C   |
| Operating Temperature                   | T <sub>op</sub>                | -40 to +85 | °C   |
| Storage Temperature                     | T <sub>stg</sub>               | -40 to +85 | °C   |
| DC Forward Current                      | I <sub>F</sub>                 | 30         | mA   |
| Peak Forward Current                    | ا <sub>FM</sub> <sup>[1]</sup> | 160        | mA   |
| Electrostatic Discharge Threshold (HBM) | -                              | 8000       | V    |

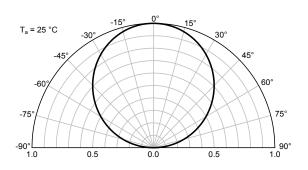
Notes: 1. 1/10 Duty Cycle, 0.1ms Pulse Width. 2. Relative humidity levels maintained between 40% and 60% in production area are recommended to avoid the build-up of static electricity – Ref JEDEC/JESD625-A and JEDEC/J-STD-033.

# **Kingbright**

#### **TECHNICAL DATA**

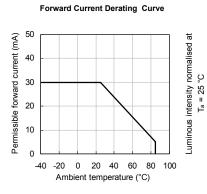


#### SPATIAL DISTRIBUTION

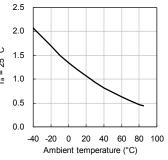


#### Luminous Intensity vs. Forward Current vs. Forward Voltage Forward Current 50 2.5 Luminous intensity normalised at T<sub>a</sub> = 25 °C T<sub>a</sub> = 25 °C 40 2.0 Forward current (mA) 30 1.5 20 mA 20 1.0 10 0.5 0 0.0 1.5 1.7 1.9 2.1 2.3 2.5 0 10 20 30 40 50 Forward voltage (V) Forward current (mA)

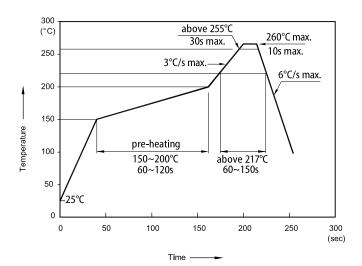
#### **HIGH EFFICIENCY RED**



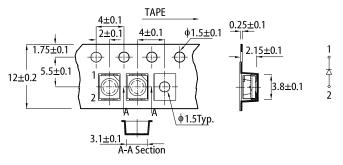
#### Luminous Intensity vs. Ambient Temperature



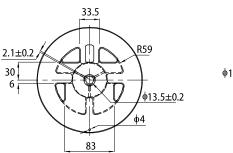
#### **REFLOW SOLDERING PROFILE for LEAD-FREE SMD PROCESS**

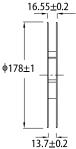


## TAPE SPECIFICATIONS (units : mm)



#### REEL DIMENSION (units : mm)





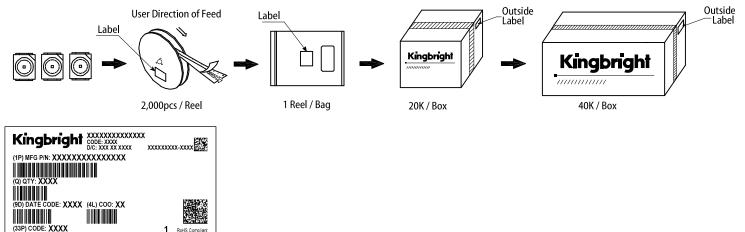
Notes: 1. Don't cause stress to the LEDs while it is exposed to high temperature. 2. The maximum number of reflow soldering passes is 2 times. 3. Reflow soldering is recommended. Other soldering methods are not recommended as they might cause damage to the product.

## **Kingbright**

ITY: XXXXXXXXXXXXXXX 

## AA3528EC

#### **PACKING & LABEL SPECIFICATIONS**



#### **PRECAUTIONARY NOTES**

The information included in this document reflects representative usage scenarios and is intended for technical reference only. The part number, type, and specifications mentioned in this document are subject to future change and improvement without notice. Before production usage customer should refer to 2. the latest datasheet for the updated specifications.

When using the products referenced in this document, please make sure the product is being operated within the environmental and electrical limits specified in the datasheet. If customer usage exceeds the specified limits, Kingbright will not be responsible for any subsequent issues. 3.

The information in this document applies to typical usage in consumer electronics applications. If customer's application has special reliability requirements or have life-threatening 4. liabilities, such as automotive or medical usage, please consult with Kingbright representative for further assistance. The contents and information of this document may not be reproduced or re-transmitted without permission by Kingbright.

5.

6. All design applications should refer to Kingbright application notes available at http://www.Ki Notes