EVERLIGHT

# **EVERLIGHT ELECTRONICS CO., LTD.**

LIGHTING FOREVER

## **Technical Data Sheet**

# 0402 Package Chip LED (0.45mm Height)

#### Features

- Package in 8mm tape on 7" diameter reel.
- Compatible with automatic placement equipment.
- Compatible with infrared and vapor phase reflow solder process.
- Mono-color type.
- Pb-free.
- The product itself will remain within RoHS
- compliant version.

#### Descriptions

- The 16-213 SMD LED is much smaller than lead frame type components, thus enable smaller board size, higher packing density, reduced storage space and finally smaller equipment to be obtained.
- Besides, lightweight makes them ideal for miniature applications. etc.

#### Applications

- Backlighting in dashboard and switch.
- Telecommunication: indicator and backlighting in telephone and fax.
- Flat backlight for LCD, switch and symbol.
- General use.

### **Device Selection Guide**

Part No.			
	Material	<b>Emitted Color</b>	Resin Color
16-213SURC/S530-A5/TR8	AlGaInP	Brilliant Red	Water Clear



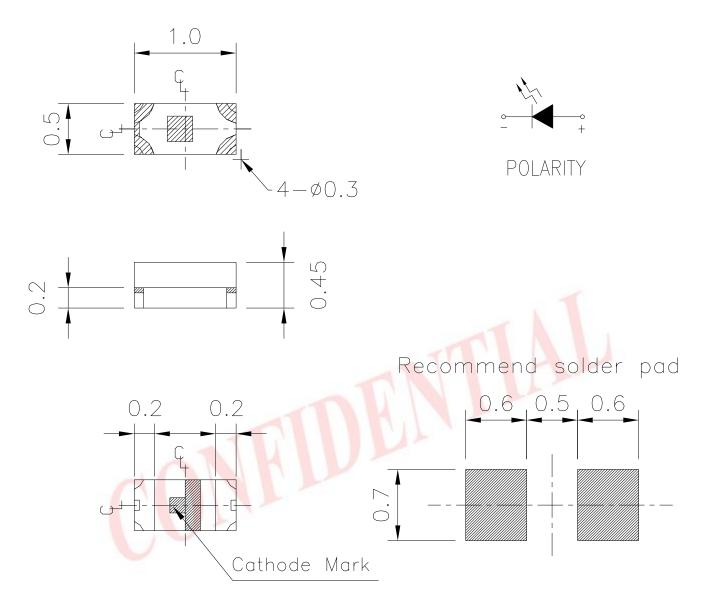
16-213SURC/S530-A5/TR8

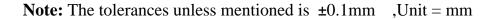
Everlight Electronics Co., Ltd. Device No. : DSE-0002510 Revision : 1 LifecyclePhase:正式發行 http://www.everlight.com Rev.1 Page: 1 of 10 Prepared date: 01-Oct-2009 Prepared by: Ashley Kuo Release Date:2009-10-02 09:31:07.0



### 16-213SURC/S530-A5/TR8

#### **Package Outline Dimensions**





Everlight Electronics Co., Ltd. Device No. : DSE-0002510 Revision : 1 LifecyclePhase:正式發行 http://www.everlight.com Rev.1 Page: 2 of 10 Prepared date: 01-Oct-2009 Prepared by: Ashley Kuo Release Date:2009-10-02 09:31:07.0



### 16-213SURC/S530-A5/TR8

#### Absolute Maximum Ratings (Ta=25 )

Parameter	Symbol	Rating	Unit
Reverse Voltage	VR	5	V
Forward Current	$\mathbf{I}_{\mathbf{F}}$	25	mA
Peak Forward Current (Duty 1/10 @1KHz)	Ifp	60	mA
Power Dissipation	Pd	60	mW
Electrostatic Discharge(HBM)	ESD	2000	V
Operating Temperature	Topr	-40 ~ +85	
Storage Temperature	Tstg	-40 ~ +90	
Soldering Temperature	Tsol	Reflow Soldering : 260 Hand Soldering : 350	for 10 sec. For 3 sec.

Everlight Electronics Co., Ltd. Device No. : DSE-0002510 Revision :1 LifecyclePhase:正式發行

http://www.everlight.com

Prepared date: 01-Oct-2009

Page: 3 of 10

Prepared by: Ashley Kuo Release Date:2009-10-02 09:31:07.0

**Expired Period: Forever** 

Rev.1



### 16-213SURC/S530-A5/TR8

	Electro optical characteristics (14–26)						
Parameter	Symbol	Min.	Тур.	Max.	Unit	Condition	
Luminous Intensity	Iv	48	70		mcd	IF=20mA	
Viewing Angle	2 1/2		120		deg		
Peak Wavelength	р		632		nm		
Dominant Wavelength	d		624		nm		
Spectrum Radiation Bandwidth			20		nm		
Forward Voltage	VF	1.7		2.4	V		
Reverse Current	Ir			10	μA	V <sub>R</sub> =5V	

#### **Electro-Optical Characteristics (Ta=25**)

#### Notes:

**Tolerance of Luminous Intensity ±11%** 

Everlight Electronics Co., Ltd. Device No. : DSE-0002510 Revision : 1 LifecyclePhase:正式發行 http://www.everlight.com

Rev.1 Page: 4 of 10

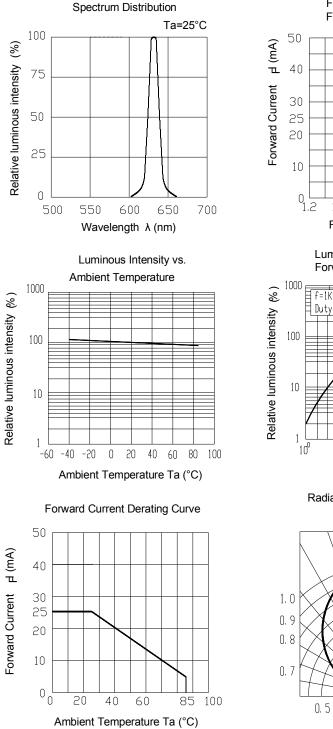
Prepared date: 01-Oct-2009 Prepared by: Ashley Kuo

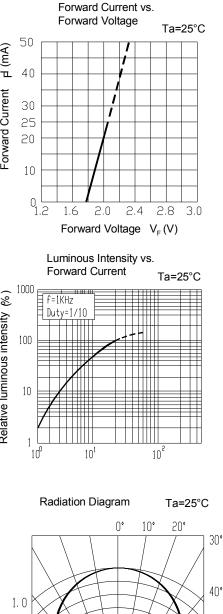
Release Date:2009-10-02 09:31:07.0



## 16-213SURC/S530-A5/TR8

## **Typical Electro-Optical Characteristics Curves**





Everlight Electronics Co., Ltd. Device No. : DSE-0002510 **Revision** :1 LifecyclePhase:正式發行

http://www.everlight.com Rev.1 Prepared date: 01-Oct-2009 Prepared by: Ashley Kuo Release Date:2009-10-02 09:31:07.0

0.3

0.1

0. 2

0.4 0.6

Page: 5 of 10

50°

60°

70°

80°

90°

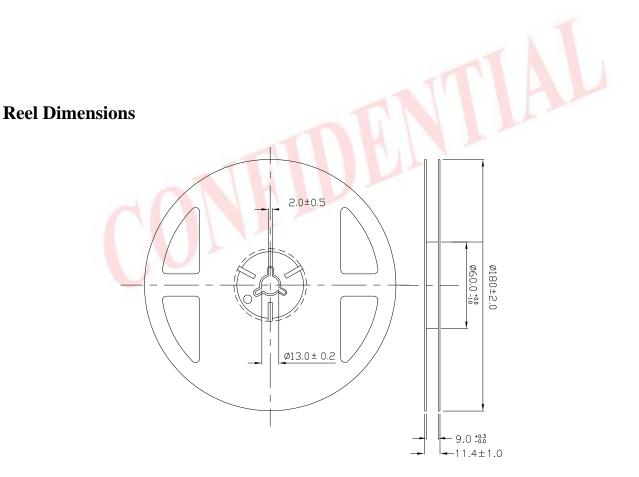


### 16-213SURC/S530-A5/TR8

#### **Label Explanation**

- **CAT: Luminous Intensity Rank**
- **HUE: Dom. Wavelength Rank**
- **REF: Forward Voltage Rank**





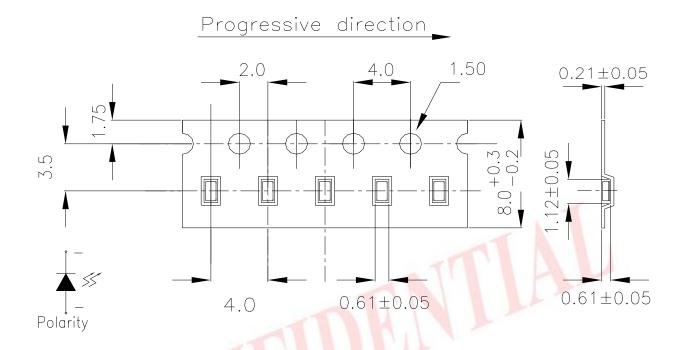
Note: The tolerances unless mentioned is  $\pm 0.1$  mm, Unit = mm

Everlight Electronics Co., Ltd. http://www.everlight.com Rev.1 Page: 6 of 10 Device No. : DSE-0002510 Prepared date: 01-Oct-2009 Prepared by: Ashley Kuo Revision Release Date:2009-10-02 09:31:07.0 :1 LifecyclePhase:正式發行



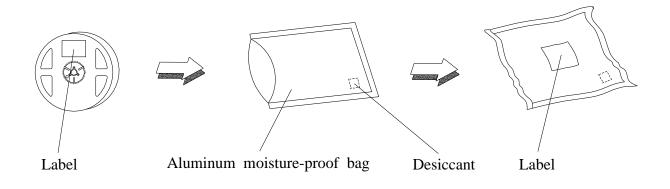
## 16-213SURC/S530-A5/TR8

#### **Carrier Tape Dimensions: Loaded quantity 3000 PCS per reel**



Note: The tolerances unless mentioned is  $\pm 0.1$  mm, Unit = mm

#### **Moisture Resistant Packaging**



Everlight Electronics Co., Ltd. Device No. : DSE-0002510 Revision : 1 LifecyclePhase:正式發行 http://www.everlight.com Rev.1 Prepared date: 01-Oct-2009 Prepared b

Page: 7 of 10

ed date: 01-Oct-2009 Prepared by: Ashley Kuo Release Date:2009-10-02 09:31:07.0



## 16-213SURC/S530-A5/TR8

### **Reliability Test Items And Conditions**

The reliability of products shall be satisfied with items listed below. Confidence level : 90%

LTPD: 10%

No.	Items	Test Condition	Test Hours/Cycles	Sample Size	Ac/Re
1	Reflow Soldering	Temp. : 260 ±5 Max. 10sec.	6 Min.	22 PCS.	0/1
2	Temperature Cycle	H : +100 15min 5 min L : -40 15min	300 Cycles	22 PCS.	0/1
3	Thermal Shock	H : +100 5min 10 sec L : -10 5min	300 Cycles	22 PCS.	0/1
4	High Temperature Storage	Temp. : 100	1000 Hrs.	22 PCS.	0/1
5	Low Temperature Storage	Temp. : -40	1000 Hrs.	22 PCS.	0/1
6	DC Operating Life	IF = 20 mA	1000 Hrs.	22 PCS.	0/1
7	High Temperature / High Humidity	85 / 85%RH	1000 Hrs.	22 PCS.	0/1

http://www.everlight.com

Rev.1 Page: 8 of 10 Prepared by: Ashley Kuo

Prepared date: 01-Oct-2009 Prepared by: Ashley Kuo Release Date:2009-10-02 09:31:07.0



### 16-213SURC/S530-A5/TR8

#### **Precautions For Use**

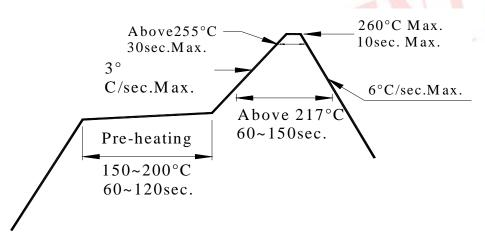
1. Over-current-proof

Customer must apply resistors for protection, otherwise slight voltage shift will cause big current change ( Burn out will happen ).

- 2. Storage
  - 2.1 Do not open moisture proof bag before the products are ready to use.
- 2.2 Before opening the package: The LEDs should be kept at 30 or less and 90% RH or less.
- 2.3 After opening the package: The LED's floor life is 1 year under 30 or less and 60% RH or less.If unused LEDs remain, it should be stored in moisture proof packages.
- 2.4 If the moisture absorbent material (silica gel) has faded away or the LEDs have exceeded the storage time, baking treatment should be performed using the following conditions.

Baking treatment : 60±5 for 24 hours.

- 3. Soldering Condition
- 3.1 Pb-free solder temperature profile



- 3.2 Reflow soldering should not be done more than two times.
- 3.3 When soldering, do not put stress on the LEDs during heating.
- 3.4 After soldering, do not warp the circuit board.

http://www.everlight.com Rev.1 Page: 9 of 10 Prepared date: 01-Oct-2009 Prepared by: Ashley Kuo Release Date:2009-10-02 09:31:07.0



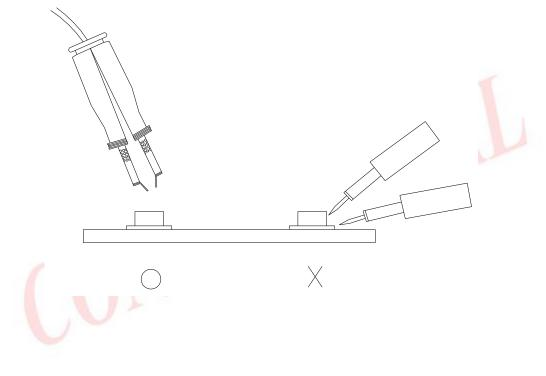
### 16-213SURC/S530-A5/TR8

#### 4.Soldering Iron

Each terminal is to go to the tip of soldering iron temperature less than 350 for 3 seconds within once in less than the soldering iron capacity 25W. Leave two seconds and more intervals, and do soldering of each terminal. Be careful because the damage of the product is often started at the time of the hand solder.

#### 5.Repairing

Repair should not be done after the LEDs have been soldered. When repairing is unavoidable, a double-head soldering iron should be used (as below figure). It should be confirmed beforehand whether the characteristics of the LEDs will or will not be damaged by repairing.



EVERLIGHT ELECTRONICS CO., LTD. Office: No 25, Lane 76, Sec 3, Chung Yang Rd, Tucheng, Taipei 236, Taiwan, R.O.C *Tel:* 886-2-2267-2000, 2267-9936 *Fax:* 886-2267-6244, 2267-6189, 2267-6306 *http://www.everlight.com* 

Everlight Electronics Co., Ltd. Device No. : DSE-0002510 Revision : 1 LifecyclePhase:正式發行 http://www.everlight.com

rlight.com Rev.1

Page: 10 of 10

Prepared date: 01-Oct-2009 Prepared by: Ashley Kuo Release Date:2009-10-02 09:31:07.0